

## Arlington County Water Pollution Control Plant Solids Master Plan

Biosolids Advisory Panel

October 7, 2021



# Agenda

- 6:00 6:05 **Introductions**
- 6:05 6:10 **Rock-N-Recycle**
- 6:10 6:15 **Program Updates**
- 6:15 6:35 **Biogas Utilization and Recommendation**
- **05** 6:35 7:05 **PFAS/Contaminants of Emerging Concern**
- 7:05 7:15 **Site Layout**
- 7:15 7:25 **Next Steps**



#### Introductions

Mary		Tom		Lisa		Peter		
Strawn		Broderick		Racey		Golkin		
Arlington County Water		Arlington County Water		Arlington County Water		Arlington County Dept.		
Pollution Control Bureau		Pollution Control Bureau		Pollution Control Bureau		of Environmental Services		
Brian	Stephanie		Rah		Jessica		Samantha	
Balchunas	Spalding		Nar		Snead		Villegas	
HDR		HDR	HDR		HDR		Raftelis	



# DAY TO EXPLORE SUSTAINABILITY IN ARLINGT ON**SEPT. 18**

# 02 Rock-N-Recycle



#### Rock-N-Recycle – September 18, 2021





#### Rock-N-Recycle – September 18, 2021

#### ARLINGTON RE-GEN

Arlington Re-Gen is part of the Arlington County Water Pollution Control Bureau's commitment to protecting public health and the environment, while recovering valuable resources with innovative processes that will also reduce our carbon footprint. We are implementing sustainable practices and cutting-edge technology to safely transform wastewater to a renewable energy source.

#### Mission

To create renewable energy and a soil-enhancing biosolids product using a safe and reliable transformation process.

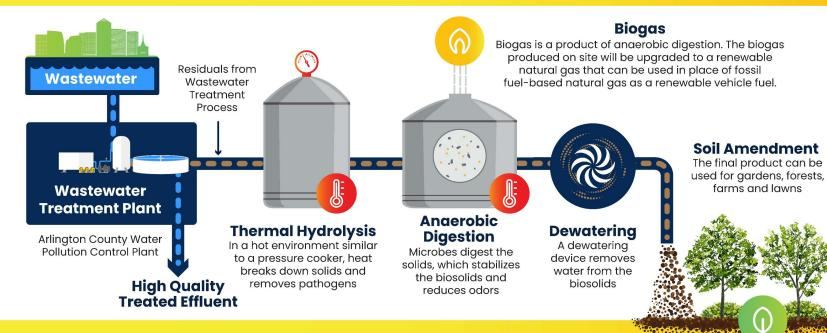
#### Vision

To be a good neighbor within our community, a leader in efficiency in our industry, and a beacon of sustainability in Arlington County.

#### Purpose

To replace infrastructure in a manner that helps Arlington County meet its energy and carbon reduction goals.

#### **Recovering renewable resources from wastewater**






#### Rock-N-Recycle – September 18, 2021







# **03** Program Updates



# Solids Master Plan Immediate Needs Projects

#### **Replace Motor Control Center 1**

- Description: Replace electrical equipment powering the initial wastewater treatment processes
- **Goals:** Improve safety and equipment reliability
- **Status:** Completed in Fall 2020

#### **Headworks Improvements**

- Description: Replace influent screens, screening handing equipment, scum concentrator, and improve building ventilation
- Goals: Improve safety, equipment reliability, and equipment performance
- C

**Status:** Construction starting Fall/Winter 2021 until Spring/Summer 2023



New Motor Control Center Installation





# **Program Updates**

"What"

#### Completed

- Data Analysis
- Condition
   Assessment
- Technology Review
- Process Evaluations
- Gas Utilization
- Air Emissions
- Site Development
- Facilities Plan

- Finalized data analysis and future projections
  Completed numerous technical evaluations for
- Completed numerous technical evaluations for technical approach
- Provided recommendation on gas utilization
- Evaluated multiple site plan options
- Began air emissions modeling

#### C Upcoming

 Program team working towards Draft Facilities Plan at end of 2021



# **Program Updates**

"How"

• Risk Analysis

Project Packaging

• Procurement of

**Delivery Teams** 

• Delivery Evaluation

#### Completed

- Completed delivery risk assessments
- Identified potential project packages for delivery
- Evaluated project packages against project risks

#### C Upcoming

- Select delivery model and packages
- Begin procurement of delivery teams



## **Preliminary Schedule Overview**


	2021	2022	2023	2024	2025	2026	2027	2028
Facilities Plan								
Procurement								
Design – Site Work								
Construction – Site Work								
Design – Remaining								
Construction – Remaining								
Start-up								











# **04** Biogas Utilization and Recommendation

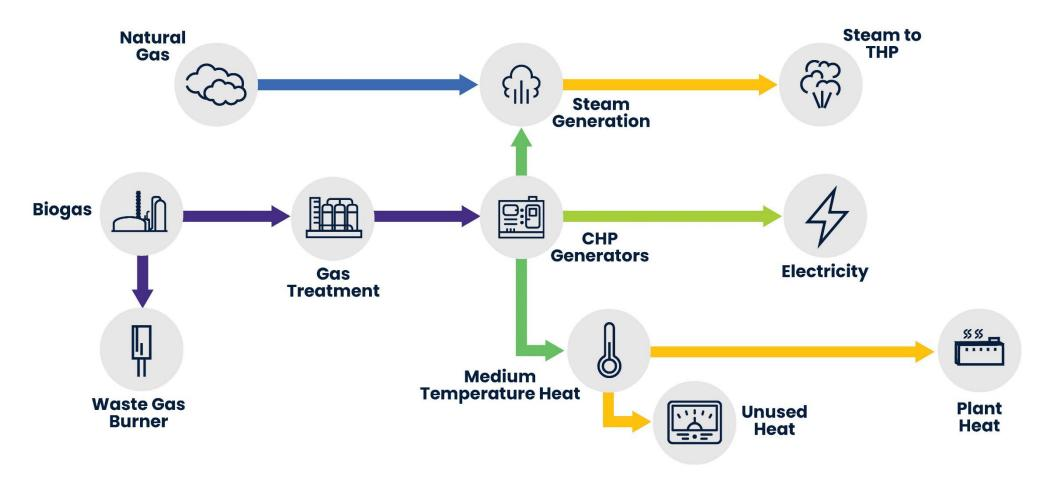


## **Gas Utilization Evaluation**

- Comparison of three main options
  - Process and building heat
  - Generation of on-site electricity and heat for wastewater treatment processes
  - Production of renewable natural gas for use offsite
- Comparison across multiple metrics
  - Financial (capital and present worth)
  - Carbon reductions (including social cost of carbon)
  - Non-economic analysis
- Facilitated analysis completed by Arlington project team

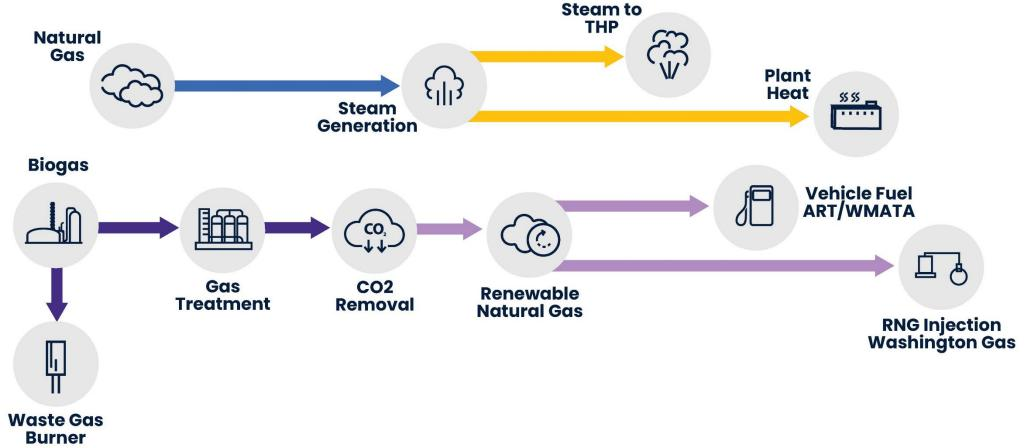


#### **Biogas Used in Engines for Electricity** and Heat



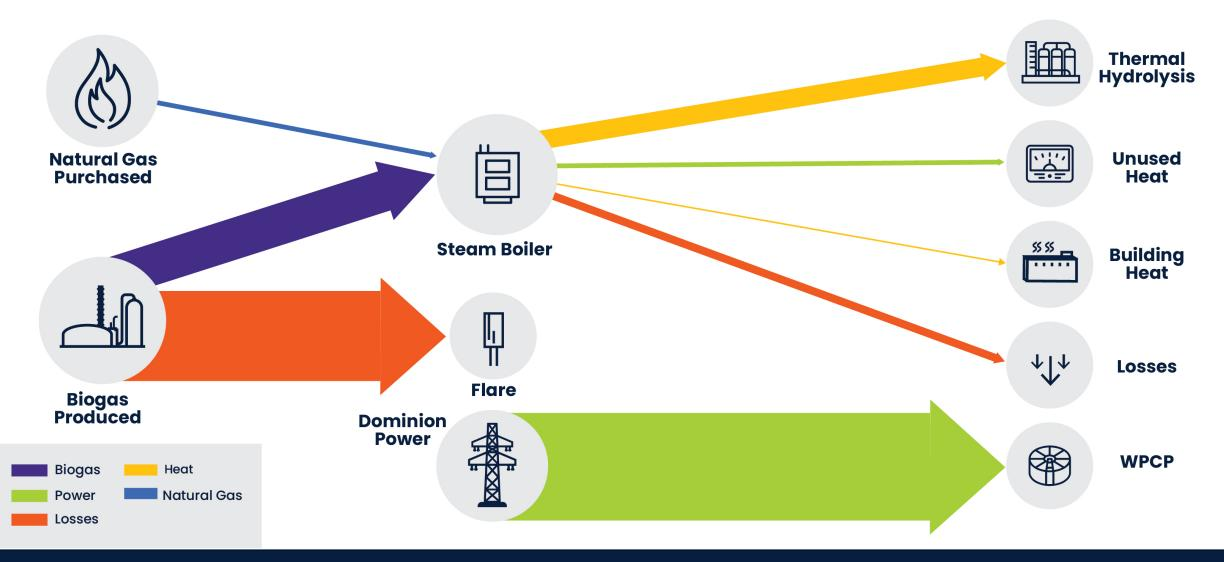


#### **Biogas Upgraded to Renewable Natural Gas**



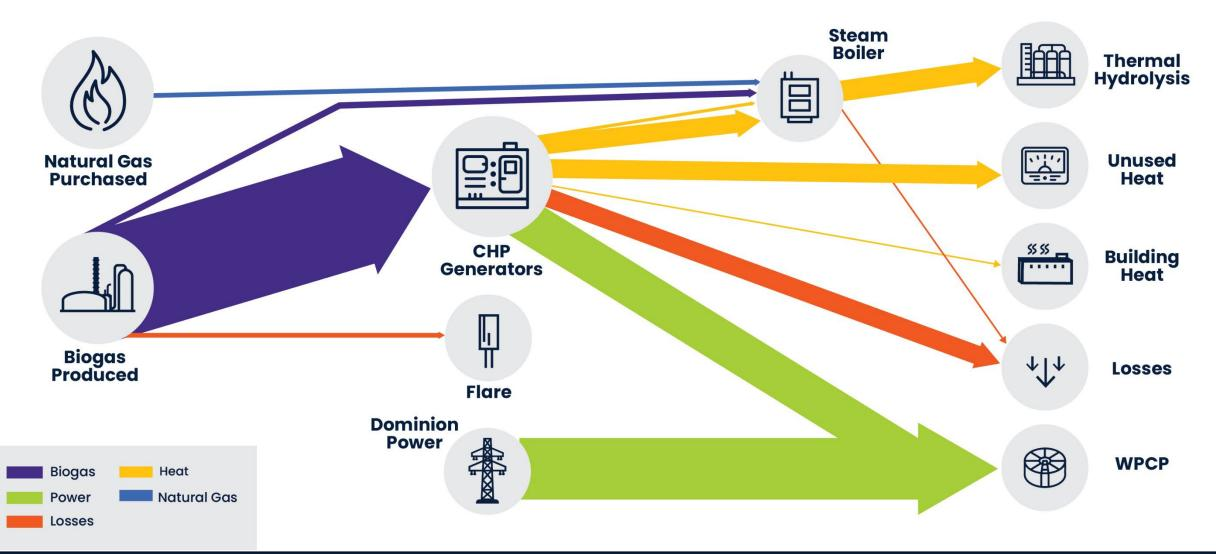


#### Alternative 1 – Process and Building Heat



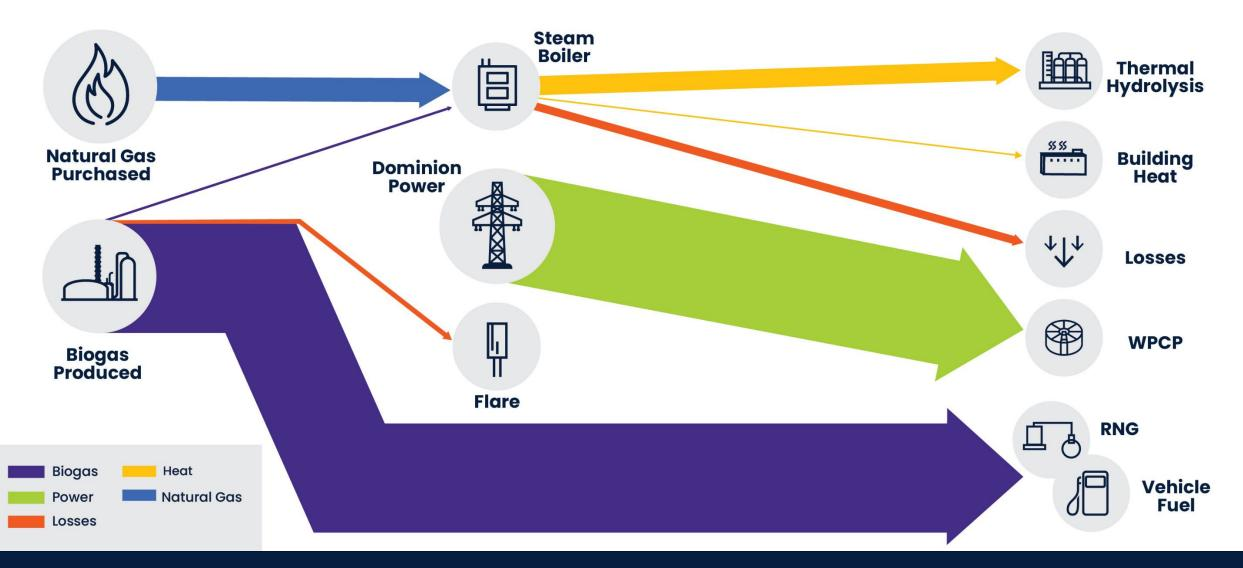


#### **Alternative 2 – On-site Electricity and Heat**



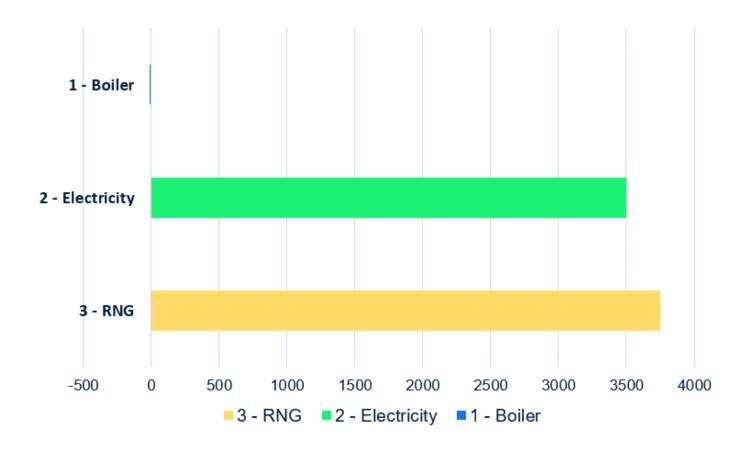


#### Alternative 3 – Renewable Natural das





### **Reductions in CO<sub>2</sub> Emissions Electricity and Natural Gas Only**



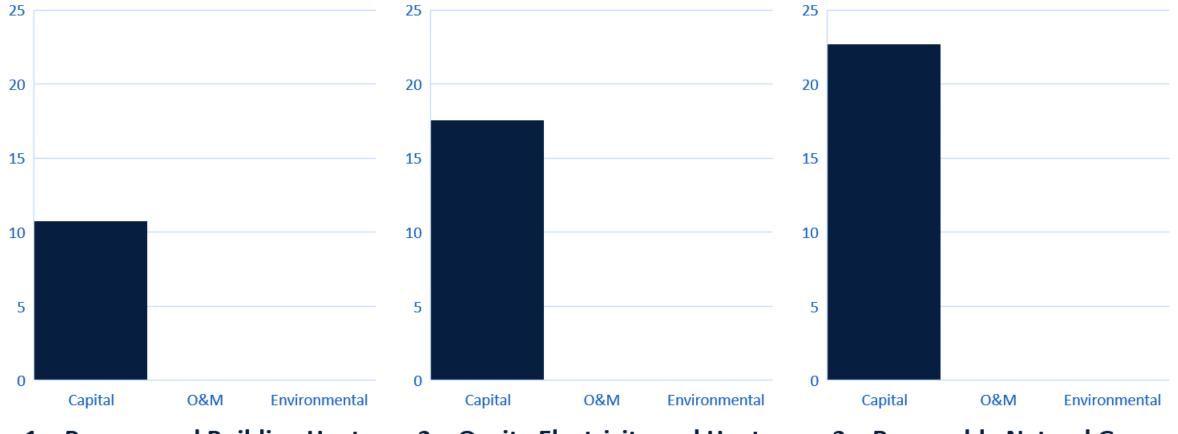
 $3,500 \text{ MT/year CO}_2 =$ 

400,000 gallons of gas <u>or</u> 340,000 gallons of diesel <u>or</u> Emissions from 760 vehicles <u>or</u> 660,000 therms of natural gas <u>or</u> Electricity for 640 homes <u>or</u> Energy for 420 homes

*Source: <u>https://www.epa.gov/energy/greenhouse-</u> gases-equivalencies-calculator-calculations-andreferences* 



#### Total Capital Costs (with Base Assumptions)



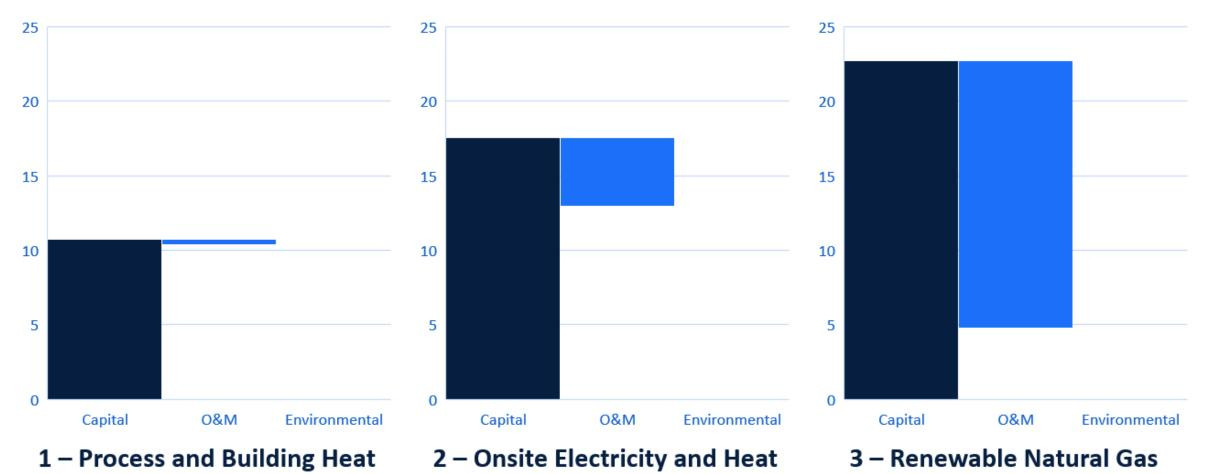
**1 – Process and Building Heat** 

2 – Onsite Electricity and Heat

3 - Renewable Natural Gas

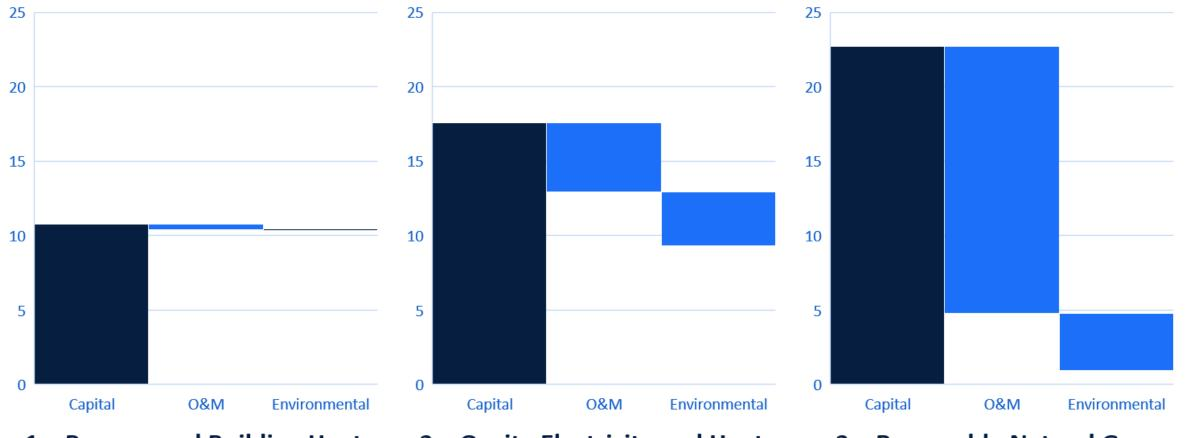


# Add in O&M Costs (present worth, with Base Assumptions)





# Add in Environmental Costs (with Base Assumptions)



1 – Process and Building Heat

2 – Onsite Electricity and Heat

#### 3 - Renewable Natural Gas

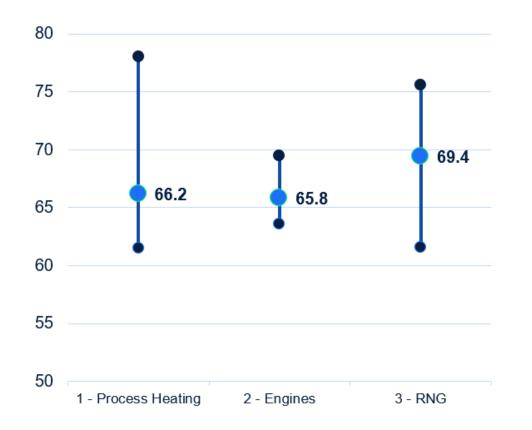


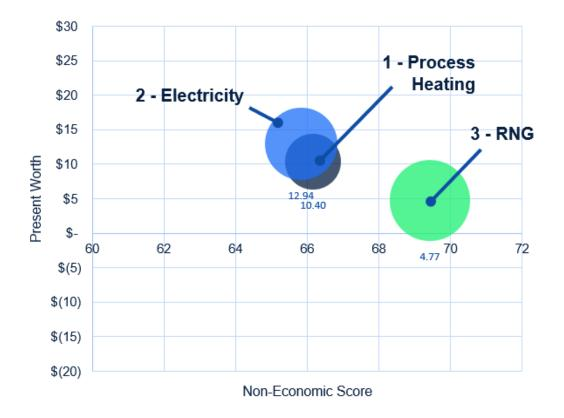
#### Non-Economic Criteria – Weighting and Scoring

	Title	Characteristics
ß	Localized Emissions	Produces emissions at plant site that may negatively impact air permitting requirements, cause neighborhood issues, or result in poor air quality in immediate area.
	Noise	Generates excess noise that may impact neighbors or result in costly noise reduction measures
	Visual Aesthetics	Is acceptable to the neighbors and general Arlington County community from a visual aesthetics standpoint.
	Footprint	Sufficient space for operations and maintenance, does not take land space from current needs or potential future add ons.
<ul> <li>A</li> </ul>	Potential for Flaring	Provides multiple outlets for use of biogas or redundancy options to minimize the amount of biogas sent to the waste flare.
	Operational Complexity and Reliability	Reliability of equipment and facilities, ongoing maintenance requirements, annual downtime for maintenance, number of components that could fail resulting in failure of system.
	Safety	Risks for operation of system, including leaks, pressures, number of components, etc.
( <sup>(2)</sup>	Resiliency	Provides for additional resiliency benefits for the WPCP and solids handling systems.
C	Future Opportunities	Maintains flexibility for modifying approach should market conditions change.



#### **Non-Economic and Overall Scoring**

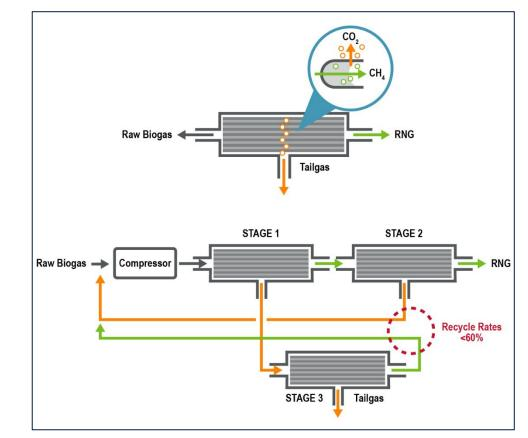






### Recommendation

- Proceed with upgrading biogas to renewable natural gas for use as vehicle fuel offsite
  - Lowest present worth cost
  - Highest non-economic score
  - Lowest onsite emissions
  - Lowest carbon footprint
- Provide Biosolids Advisory Panel executive summary of gas utilization report



Example membrane gas upgrading system





# **05** PFAS/Contaminants of Emerging Concern





# What's the Big Deal?

- Effect on health
- Effect on the environment
- Some are still in use

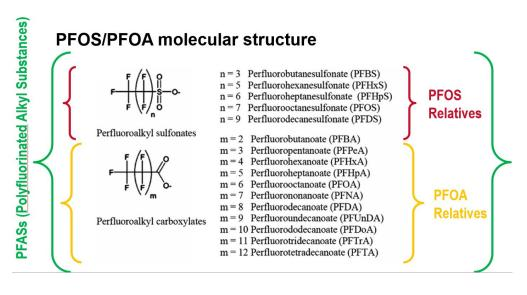
#### Where are PFAS found?



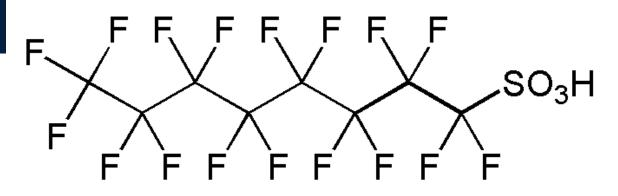


#### What are Per- and Poly-Fluoroalkyl Substances (PFAS)?

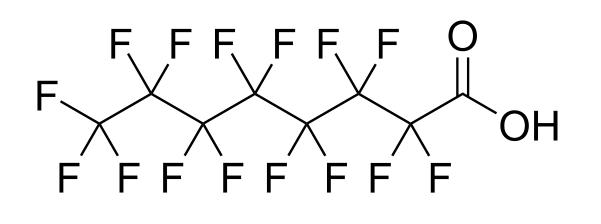
- Chemical Lightning Bolts with Fs!
  - Stable, nonreactive, and effective at low concentrations
  - Hydrophobic, hydrophilic, and lipophilic all in one → grab onto everything!
  - Highly soluble in water → The shorter the more soluble



#### **PFOS**




PFOA



# PFAS and Biosolids – Ongoing Research

- Research of PFAS to date has been focused on drinking water and wastewater
- Studies are currently underway to determine the impact of PFAS in biosolids on:
  - Land application sites
  - Plant uptake rates
  - Groundwater impact
- Recent large published studies: Michigan EGLE and Pima County, AZ





# Current Virginia Approach for PFAS


- Virginia Department of Health (VDH) is aware of PFAS regulations being developed in other states
- VDH has formed PFAS Workgroup to study occurrence of six specific PFAS compounds (PFOA, PFOS, PFBA, PFHpA, PFHxS, PFNA) and others as needed
- PFAS Workgroup may recommend maximum contaminant level (MCLs) for public water systems





### **Current Virginia Approach for PFAS**

- Current Virginia PFAS sampling groundwater systems, source water intakes and large waterworks
- Results summarized in PFAS Workgroup
   meeting minutes
  - PFAS detected in waterworks
  - No samples exceeded EPA's health advisory level of 70 ppt (PFOA + PFOS) or MCLs established by other states
- PFAS Workgroup links
  - Per- and Polyfluoroalkyl Substances (PFAS) in Drinking Water – Drinking Water (virginia.gov)
  - Meeting Minutes, September 2, 2021 (virginia.gov)





# CECs/PFAS and Biosolids - Virginia

- Virginia Department of Environmental Quality and Department of Health are working on communications for PFAS in biosolids
- Based on recent research findings, forthcoming regulations on biosolids land application are not anticipated at this time
- Eventual PFAS drinking water standards may impact discharge limits on wastewater, recycled water and biosolids





## CECs/PFAS and Biosolids - Virginia

- Biosolids from the Arlington WPCP are low risk for elevated PFAS levels, as there are no large industrial dischargers to the plant
- Biosolids management solutions at the Arlington WPCP are adaptable and can pivot to additional treatment or alternate uses should a future limitation on land application arise






# **Other CECs - Virginia**

- Current focus is on PFAS, but research into other CECs is ongoing including:
  - Pharmaceuticals and Personal Care Products (PPCPs)
  - Microplastics
- Recent report from the Academic Advisory Committee (AAC) to the VDEQ:
  - Emerging Contaminants in the Waters of Virginia
  - Link to paper <u>here</u>.







# **06** Site Layout



## Evaluating Existing Facilities



# Evaluating Existing Facilities

Demolition

Reuse

Reuse

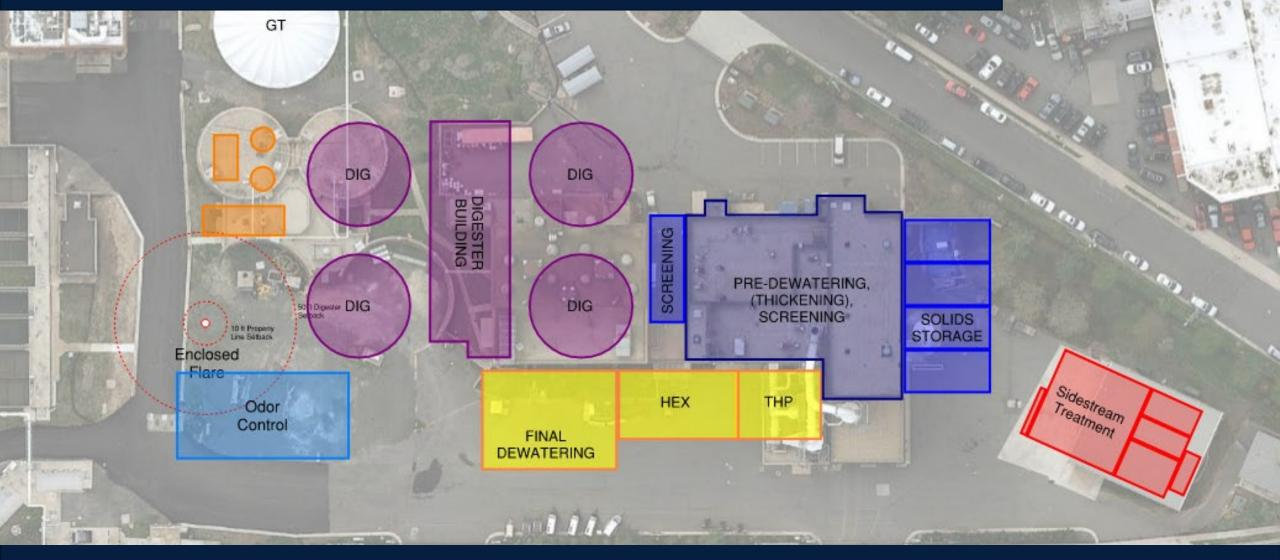
Potential Reuse or Demolition

Demolition

Demolition

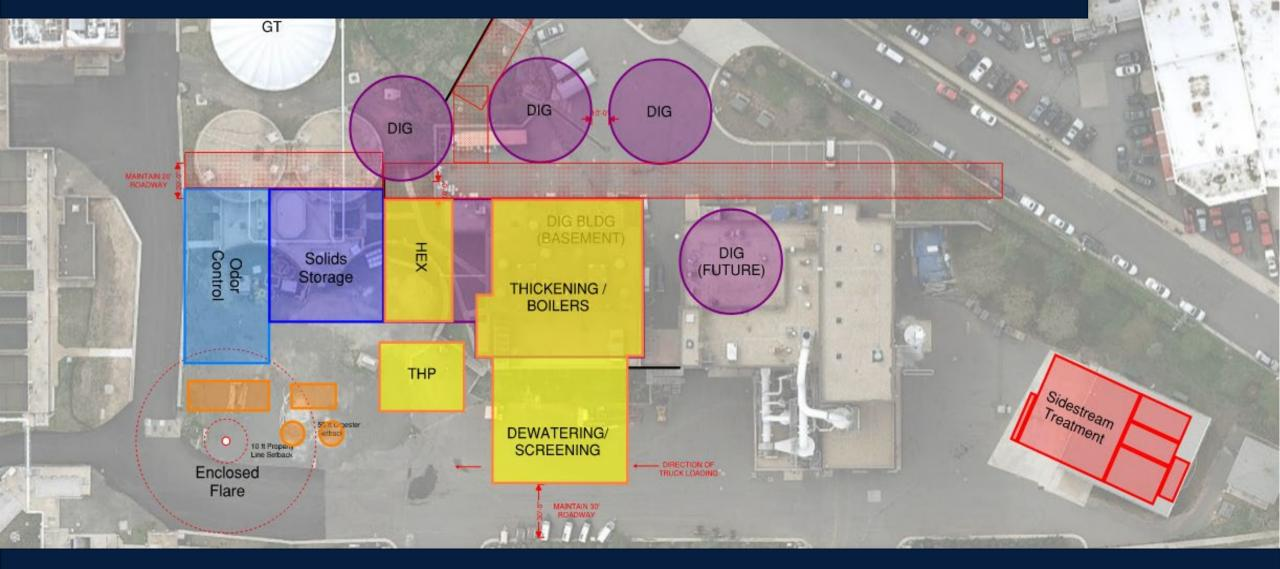


#### Site Plan Options - Renovate Dewatering Building



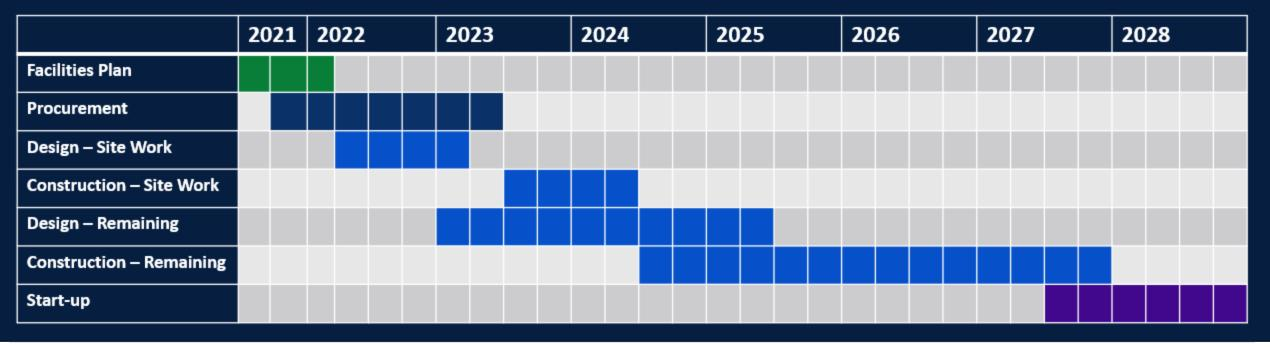


#### Site Plan Options - Decommission Dewatering Building





#### Next Biosolids Advisory Panel meeting: January or February 2022





t How

Implementation

Future

# **07** Next Steps



## **Next Steps**

- Next meeting in early 2022
- Provide opportunity for Advisory Panel to comment on Gas Utilization Executive Summary
- Provide update on overall Facilities Plan
- Provide update on Delivery Approach
- Review site plan and project site renderings

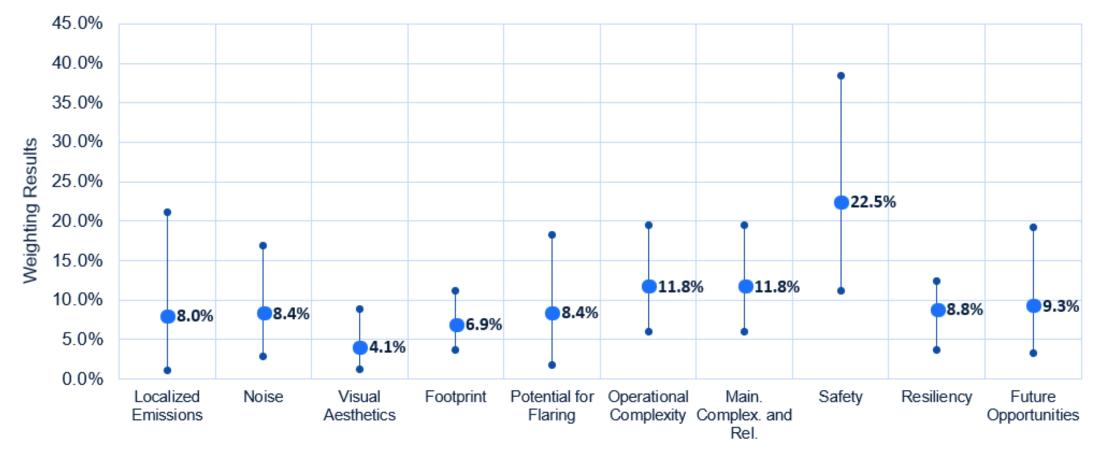


## **Project Contact**

Mary Strawn Chief Engineer Arlington County Water Pollution Control Bureau (703) 228-6829 MStrawn@arlingtonva.us



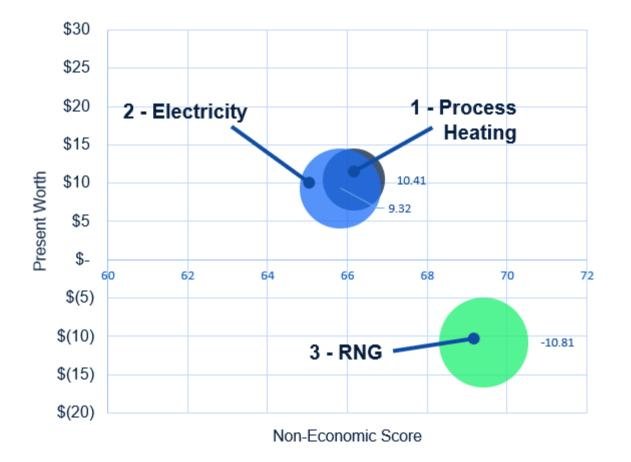
#### **County Weighting of Non-Economic Criteria**





## **Scenarios and Probability Models**

- Modeled for different electricity and value of environmental attributes (Renewable Identification Numbers)
- Performed statistical analysis for sensitivity analysis
  - Alternative 3 had lower financial and environmental cost for 97% of scenarios
  - In 80% of scenarios, there was a negative cost (revenue generation) to Arlington County



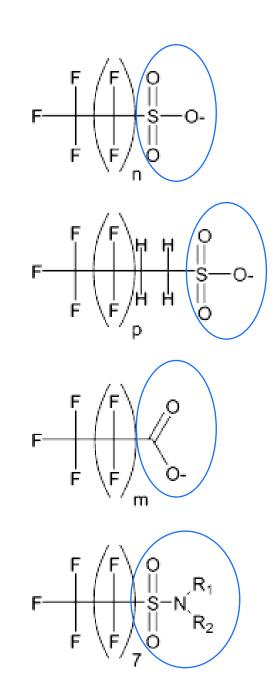


## What are **PFAS**?

- Refers to a group of manufactured chemicals (per- and polyfluoroalkyl substances) used in several industries and found in a range of items (e.g., nonstick cookware, firefighting foam, paint, raincoats, food packaging, cleaning products, etc.)
- PFAS are persistent in the environment and can accumulate over time
- Public concern regarding PFAS presence in drinking water and wastewater





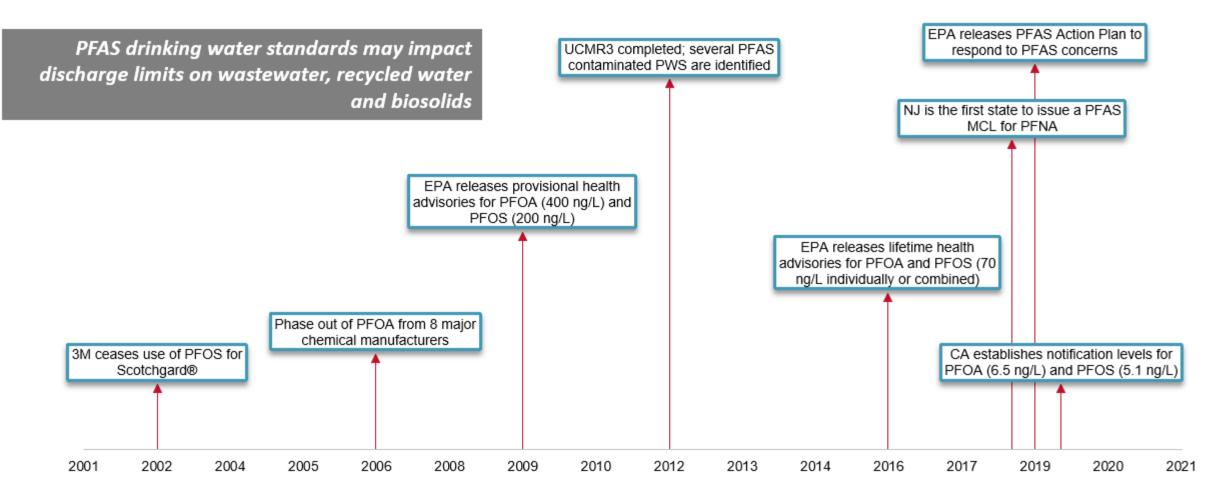


#### PFAS, PFOS, PFOA – What are all these terms?

#### • PFCs $\rightarrow$ All of it

- PFAS → Group that holds PFOS and PFOA
- PFAAs = PFCAs + PFSAs
  - Shorter chain PFASs bioaccumulate plants
  - Longer chain PFOSs bioaccumulate in humans
  - Short Chain = more soluble
  - Long chain = immobile

### **PFAS Timeline**






#### Industry-wide Research and Development

- High throughput toxicity screening
- Cancer risk quantification
- Analytical method development
- Destructive end treatment technologies
- Cost implications who is responsible?
- Who will regulate and how will PFAS be regulated?
- Research!

Industry guidance is developing at a rapid pace to help drive policy decision for managing PFAS





# **PFOA/PFAS in Biosolids Vs. PFOA/PFAS in Other Media**

Biosolids & Residuals	PFOA (ppb)	PFOS (ppb)	
Regulatory standards	none	none	
Sampling of U. S. biosolids, 2001 (Venkatasen and Halden, 2013)	34	403	
A northern New England biosolids compost, 2017	8.3		
NH land applied solids, 2017, n=20, non-detects included at detection limit	2.3	5.3	Mean (includes 17 wastewater biosolids, 2 paper mill residuals, & 1 water treatment residual)
Northeast paper mill residuals	1.6	25	
Other media			
Household organic waste compost	6 (median) 3.4 – 35 (range)		all PFAS combined
Dust in U.S. daycare centers, median values (Strynar and Lindstrom, 2008)	142	201	
Human blood, U. S. population 1999 average (CDC NHANES)	5	30	
Human blood, U. S. population 2012 average (CDC NHANES)	2	6	

Keeping Things into Perspective



## CECs/PFAS and Biosolids Resources and References

- June 2020 Rebuttal of the November 2018 EPA Office of Inspector General (OIG Report by the US Dept. of Agriculture Multistate Research Committee: <u>Response to USEPA OIG Report No. 19-P-0002</u>
- October 2020 Report on the Pima County, AZ PFAS Study, one of the largest studies completed to date: <u>PFAS in Biosolids, A Southern Arizona</u> <u>Case Study</u>
- Michigan Department of Environment, Great Lakes, and Energy (EGLE): <u>Biosolids information and links</u>
  - April 2021 <u>Evaluation of PFAS in Influent, Effluent and Residuals of</u> <u>WWTPs in Michigan</u>
  - April 2021 <u>Statewide Wastewater Treatment Plant and Biosolids PFAS</u> <u>Study – Field Reports Summary</u>

